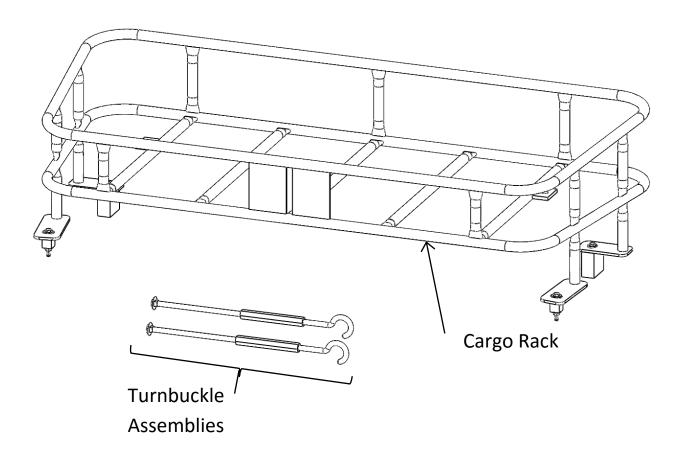
Yamaha Wovlerine Y700 Hornet Cargo Rack Installation Kit



-The Hornet Cargo Rack Installation Kit fits all Yamaha Hornet models from 2015 on. The Kit comes with a Cargo Rack and attached mounting feet, and 2x Turnbuckle Assemblies.



Installation:

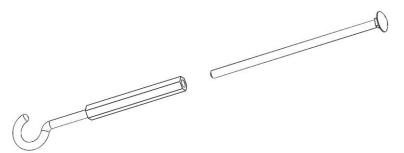
<u>Step 1:</u>



Install the Cargo Rack by locating the rubber feet into the slots of the bed as shown

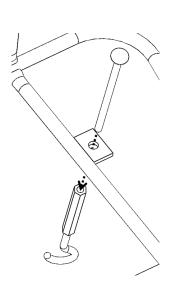
<u>Step 2:</u>

Remove each 9in Bolt from the Turnbuckle Assemblies.



<u>Step 3:</u>

Attach the Hook from to the Bed Tie-Down and insert the 9in Bolt down through the hole in the Cargo Rack and into the Turnbuckle. Do this for both sides.





<u>Step 4:</u>

Tighten the 9in Bolt into the Turnbuckle until it is hand tight. Once the Bolt is hand tight, use a wrench to tighten an additional half turn.

