

V3 Frame Slider Kit 2.0 Yamaha FZ1/S

PRODUCTION YEAR: '01-'15

PART NUMBER: SR174



RIGHT SIDE



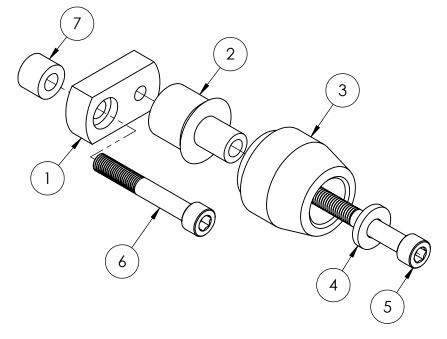
LEFT SIDE

- 1. Remove OEM frame bolts indicated by arrows in the image above.
- 2. Assemble adapter brackets, bolts, and spacers as shown in the assembly to the right. Right and left side are identical.
- 3. Use thread lock when assembling frame sliders so engine vibrations do not loosen bolts

THIS PRODUCT IS TO BE INSTALLED BY A CERTIFIED MECHANIC ONLY

ITEM NO.	PART NUMBER	DESCRIPTION	QTY.
1	SRB001	M10 Adapter With Pocket	2
2	SRA50	Slider Base (50mm)	2
3	H-SR101	Slider	2
4	H-SRPW	M10 x 4mm Thick	2
5	F-167SH	M10 x 1.5 x 70mm	2
6	F-155SH	M10 x 1.25 x 70mm	2
7	SRS006	M10 x 15mm Long Spacer	2

ASSEMBLY BOTH SIDES



THIS PRODUCT IS A PROFESSIONAL ACCESSORY TO
BE USED ON THE RACE TRACK. MANUFACTURER AND SELLER
TAKE NO RESPONSIBILITY FOR ANY DAMAGES THAT MIGHT
OCCURE WHEN USING THIS PRODUCT.

